

# **Alitis Private REIT**

### **Asset Manager**

Alitis Investment Counsel Inc.

#### Overview

A diversified portfolio of alternative investments with a focus on private real estate and a mix of income-producing and development projects

**Fund Assets** \$ 116,970,412

# **Inception Dates**

Fund Mar. 10, 2016 Class Apr. 29, 2016

**Unit Price** \$ 21.9559

Fund Code ALI501 - Class E

### **Other Fund Codes**

ALI500 Class D
ALI503 Class F
ALI504 Class A

#### **Fees**

Management Fee	1.70%
Administrative Costs	0.46%

### **Distribution Details**

Yield (12 month trailing) 0.00%

# Historical Taxable Distributions

	Income <sup>1</sup>	Cap. Gains
2022		
2023		
2024		

#### Performance - Annualized

1 Month	3 Month	6 Month	1 Year	2 Year	3 Year	4 Year	5 Year	10 Year	Since Inception
0.96%	1.93%	3.82%	8.21%	9.05%	7.23%	9.28%	10.54%		10.31%

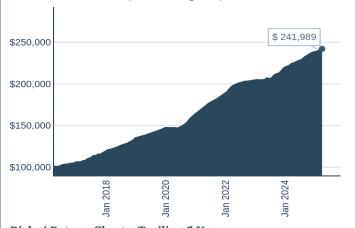
### Standard Deviation - Annualized

1 Year	2 Year	3 Year	4 Year	5 Year	10 Year	Since Inception
1.02%	1.66%	1.65%	1.84%	2.19%		2.18%

### Monthly & Calendar Year Returns (%)

		Jan	Feb	Mar	Apr	May	Jun	Jul	Aug	Sep	Oct	Nov	Dec	Year
	2025	0.44	0.52	0.96										1.93%
	2024	0.49	0.48	1.16	0.31	0.83	0.54	0.42	1.30	0.77	0.75	0.79	0.30	8.44%
	2023	0.08	-0.22	-0.08	0.38	0.85	-0.41	0.62	1.66	0.73	0.38	1.46	1.72	7.37%
	2022	1.12	1.86	1.47	0.90	0.87	0.27	0.51	0.33	0.10	0.31	0.12	0.44	8.59%
	2021	1.28	1.38	1.25	1.84	1.37	0.81	1.21	0.66	0.78	1.18	1.00	1.38	15.07%
	2020	-0.49	0.36	0.17	0.01	-0.49	1.11	1.10	1.25	1.48	2.90	1.97	1.52	11.38%
	2019	O.11	0.48	0.74	0.90	0.92	0.51	0.81	0.90	0.67	0.50	1.18	0.89	8.97%
'	2018	0.94	0.35	0.79	0.86	0.83	1.41	0.61	0.78	0.90	1.41	1.22	2.25	13.05%

# Growth of \$100,000 (Since Inception)



# **Risk Statistics**



# Risk / Return Chart - Trailing 5 Years

Risk



### Correlation

	Index <sup>2</sup>	1 yr	3 yr	5 yr
•	Cdn Stocks	0.19	0.12	0.07
•	US Stocks	-0.04	0.01	-0.07
•	Real Estate	0.29	0.21	0.24
	Cdn Bonds	0.13	0.17	-0.06

March 31, 2025 Alitis Private REIT Class E

### **Fund Analysis**

Apartment/Unit Count 51,658 Number of Projects/Buildings 314

### Investing in the Fund

RSP Eligible Yes
Frequency Monthly
Min. Initial Investment \$5,000
Status OM, Exempt Market,
Continuous Offering
Available BC, AB, SK, MB, ON, NS,

NB, PEI, YT, NWT, NU

# Redemptions

Min. Hold Period None
Frequency Monthly
Early Red. Charge Yes
Held for less than 1 year before redemption notice given OR less than 6 months' notice provided

### **Partnerships**

Legal Counsel

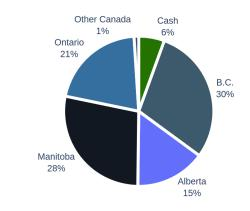
Fund Administrator SGGG Fund Services

Primary Custodian Aviso Financial

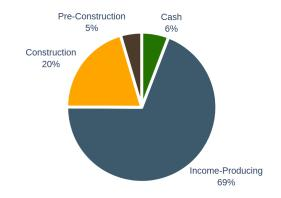
Trustee BNY Trust Company of Canada

Auditor KPMG

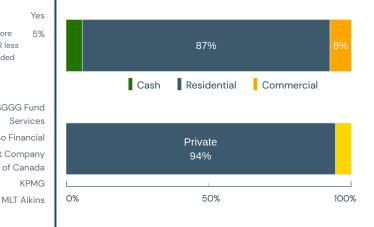
### Regional Breakdown



# Categories of Real Estate



# **Property Type**



# **Top 10 Holdings**

Name	Percent
Treanor Terrace (Ironclad Treanor LP)	11.4%
The Onyx (Ironclad Pembina LP)	10.0%
The Cobalt (EDGAR Mercury Annex LP)	9.6%
The Bravado (Ironclad Bridgewater LP)	8.7%
Starlight Cdn Residential Growth II	7.1%
Allure (Ironclad Allure LP)	6.8%
Starlight Cdn Residential Growth I	5.7%
Hatley Apartments (Belmont Landing LP)	3.9%
Mercury Block (EDGAR Mercury Block LP)	3.3%
Cash (Canadian Dollars)	3.1%
Total of Top 10 Holdings	69.7%

### Disclaimers and Disclosures - Alitis Investment Counsel Inc. ("Alitis")

<sup>1</sup> Income may be comprised of amounts of Other Income, Foreign Income and Eligible Dividend Income. Future distributions may be materially different from historical distributions.

<sup>2</sup> Indexes referred to in order of Cdn Stocks, US Stocks, Real Estate and Cdn Bonds are: S&P/TSX Capped Composite TR Index, S&P 500 TR Index (\$C), S&P/TSX Capped Real Estate TR Index, and FTSE Canada Universe Bond Index.

This report is provided for informational purposes only and does not constitute an offer or solicitation to buy or sell any securities discussed herein to anyone in any jurisdiction where such offer or solicitation would be prohibited. The information contained in this report has been drawn from sources believed to be reliable but is not guaranteed to be accurate or complete. Alitis assumes no duty to update any information or opinion contained in this report. Unless otherwise noted, the indicated rates of return are the historical annual compounded returns for the period indicated, including changes in security value and the reinvestment of all distributions and do not take into account income taxes payable by any securityholder that would have reduced returns. The investments are not guaranteed; their values change frequently and past performance may not be repeated. Unless otherwise noted, risk refers to the annualized standard deviation of returns for the period indicated. All fund analytics, such as aggregated breakdowns and asset allocation, represent the approximate exposure to the underlying investments relevant to the analytic as of the date of this report.

¥7: -4 - -: -



victoria	Campbell River	Comox		
1480 Fort Street	101-909 Island Hwy	103-695 Aspen Rd		
V8S 1Z5	V9W 2C2	V9M 3P5		
1.800.667.2554	www.alitis.ca	info@alitis.ca		

Camanhall Diasan