# ALITIS

# **Alitis Income & Growth Pool**

#### Asset Manager

Alitis Investment Counsel Inc.

#### Overview

A balanced portfolio with a mix of traditional and alternative investments

Fund Assets \$ 172,420,229

#### **Inception Dates**

Fund	Sep. 24, 2009
Class	Dec. 11, 2009

**Unit Price** \$ 13.1948

Fund Code ALI201 - Class E

#### **Other Fund Codes**

ALI200 Class D

### Fees

Management Fee	1.25%
Administrative Costs	0.36%

# **Distribution Details**

Yield (12 month trailing) 0.76%

# Historical Taxable Distributions

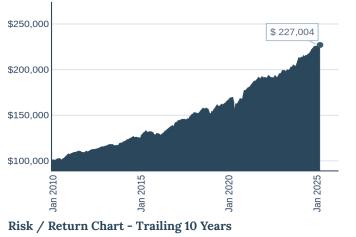
	Income <sup>1</sup>	Cap. Gains
2022	\$ O.11	\$ O.17
2023	\$ 0.34	
2024		

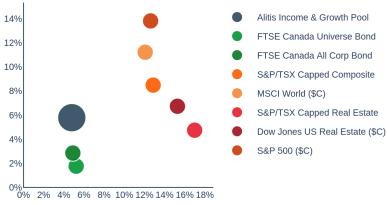
Return

1 Mont	h 3	8 Month	6 Mc	onth	1 Year	2 Year	3	lear	4 Year	5 Year	10 Y	/ear	Since Inception
0.23%		1.10%	3.73	3%	6.64%	7.47%	6.0	00%	6.16%	6.51%	5.7	8%	5.52%
Standard	l Devia	tion - Ar	nnualiz	ed									
1 Yea	r	2 Year		3 Year		4 Year		5 Year		10 Year		Since In	nception
2.10%		2.84%		3.40%		3.13%		5.69%		4.79%		4.1	3%
Monthly	& Cale	e <b>ndar Yea</b> Feb	n <b>r Retu</b> n Mar	<b>rns (%)</b> Apr	May	Jun	Jul	Aug	Sep	Oct	Nov	Dec	Year
2025	1.32	0.23											1.56%
2024	0.40	0.45	0.12	-0.28	0.78	0.21	1.08	0.89	1.38	0.30	0.89	-0.45	5.90%
2023	1.83	-0.87	0.30	0.54	-0.05	1.17	1.02	-0.06	-0.49	-0.33	2.65	2.49	8.43%
2022	-0.76	0.47	0.34	-0.39	0.43	-2.16	1.48	0.31	-1.02	2.01	1.23	-0.04	1.86%
2021	-0.06	0.83	1.03	1.48	0.97	0.46	0.82	0.87	-0.26	0.13	0.10	1.14	7.76%
2020	0.86	-0.76	-9.00	2.66	2.17	1.92	1.91	1.36	0.05	0.78	4.70	0.97	7.20%
2019	2.08	1.35	1.77	1.58	-0.91	1.04	0.55	0.12	0.61	0.15	1.73	0.62	11.17%
2018	0.98	-1.00	-0.39	0.96	1.21	0.80	0.46	0.48	-0.36	-3.02	0.05	-1.44	-1.35%

# Growth of \$100,000 (Since Inception)

**Performance - Annualized** 





# **Risk Statistics**



# Correlation

Index <sup>2</sup>	1 yr	3 yr	5 yr
Cdn Stocks	0.75	0.87	0.86
<ul> <li>US Stocks</li> </ul>	0.49	0.73	0.66
<ul> <li>Real Estate</li> </ul>	0.73	0.83	0.86
<ul> <li>Cdn Bonds</li> </ul>	0.75	0.69	0.49

# Investing in the Fund

RSP Eligible	Yes
Frequency	Weekly
Min. Initial Investment	\$ 5,000
Redemptions	
Min. Hold Period	None

Min. Hold Feriod	None
Frequency	Weekly
Early Red. Charge	3% within
	90 days

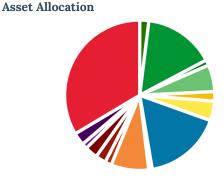
# Partnerships

Fund Administ	rator	SGGG Fund
		Services
Primary Custo	dian	Aviso Financial
Trustee	BNY	Trust Company
		of Canada
Auditor		KPMG

# Alitis Investment Counsel

Improved investment performance requires improved strategies towards investment management. At Alitis, we understand this and have developed innovative, secure and high-performing investment portfolios for our valued clients.

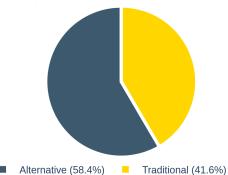
Alitis Investment Counsel is a team of leading edge portfolio managers who understands the importance of reducing volatility (portfolio risk) and delivering solid returns.



Cash & Equivalents		2.0%	
Fixed Income		28.5%	
Canadian Bonds		15.3%	
US Bonds		5.8%	
Global Bonds		1.2%	
Alternative Fixed Income	-	2.0%	
Private Debt		4.2%	
Mortgage		16.9%	
Equity		19.1%	
Canadian Stocks		0.8%	
Global Stocks		8.1%	
European Stocks		1.4%	
Other Americas Stocks		2.2%	
Asia-Pacific Stocks		2.7%	
Infrastructure		1.2%	
Private Equity		2.7%	
Real Estate		33.6%	

# Alitis Income & Growth Pool Class E

#### Traditional/Alternative Allocation



### **Top 10 Holdings**

Name	Percent
The Onyx (Ironclad Pembina LP)	7.0%
The Bravado (Ironclad Bridgewater LP)	6.2%
PH&N Bond Fund	4.0%
The Crossing (Ironclad BG LP)	3.4%
Timbercreek Ireland Private Debt II	2.8%
Canoe Defensive Global Equity Fund	2.7%
Edgepoint Global Portfolio	2.7%
Dynamic Global Discovery Fund	2.7%
Starlight Cdn Residential Growth II	2.6%
PH&N High Yield Bond Fund	2.4%
Total of Top 10 Holdings	36.6%

#### Disclaimers and Disclosures - Alitis Investment Counsel Inc. ("Alitis")

<sup>1</sup> Income may be comprised of amounts of Other Income, Foreign Income and Eligible Dividend Income. Future distributions may be materially different from historical distributions.

<sup>2</sup> Indexes referred to in order of Cdn Stocks, US Stocks, Real Estate and Cdn Bonds are: S&P/TSX Capped Composite TR Index, S&P 500 TR Index (\$C), S&P/TSX Capped Real Estate TR Index, and FTSE Canada Universe Bond Index.

This report is provided for informational purposes only and does not constitute an offer or solicitation to buy or sell any securities discussed herein to anyone in any jurisdiction where such offer or solicitation would be prohibited. The information contained in this report has been drawn from sources believed to be reliable but is not guaranteed to be accurate or complete. Alitis assumes no duty to update any information or opinion contained in this report. Unless otherwise noted, the indicated rates of return are the historical annual compounded returns for the period indicated, including changes in security value and the reinvestment of all distributions and do not take into account income taxes payable by any securityholder that would have reduced returns. The investments are not guaranteed; their values change frequently and past performance may not be repeated. Unless otherwise noted, risk refers to the annualized standard deviation of returns for the period indicated. All fund analytics, such as aggregated breakdowns and asset allocation, represent the approximate exposure to the underlying investments relevant to the analytic as of the date of this report.



Victoria	<b>Campbell River</b>	Comox
1480 Fort Street	101-909 Island Hwy	103-695 Aspen Rd
V8S 1Z5	V9W 2C2	V9M 3P5
1.800.667.2554	www.alitis.ca	info@alitis.ca

© 2025 Alitis Investment Counsel Inc. All rights reserved. Unauthorized use, distribution, duplication or disclosure, in whole or in part, or in any form or manner, without the prior written permission of Alitis is prohibited by law.