ALITIS

Alitis Growth Pool

Asset Manager

Performance - Annualized

Alitis Investment Counsel Inc.

Overview	
Overview	

A growth-oriented portfolio with a mix of traditional and alternative investments

Fund Assets \$ 28,094,757

Inception	Dates
-----------	-------

Fund	Sep. 24, 2009
Class	Dec. 11, 2009

Unit Price \$ 13.5307

Fund Code ALI301 - Class E

Other Fund Codes

ALI300 Class D

Fees

Management Fee	1.30%
Administrative Costs	0.58%

Distribution Details

Yield (12 month trailing) 2.34%

Historical Taxable Distributions

	Income ¹	Cap. Gains
2022		
2023	\$ 0.07	
2024	\$ 0.03	\$ 0.28

Return

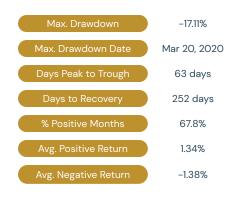
1 Mont	n 3	Month	6 Mo	nth	1 Year	2 Year	3 Ye	ear	4 Year	5 Year	10 \	Year	Since Inception
-0.61%		3.23%	3.60	5%	6.14%	7.85%	5.5	7%	5.18%	8.32%	5.6	65%	5.47%
Standard	l Devia	tion - An	nualiz	ed									
1 Year	r	2 Year		3 Year		4 Year	5	5 Year		10 Year		Since I	nception
5.34%	,)	5.81%		6.71%		6.45%		7.13%		7.17%		6.	24%
Monthly	& Cale	ndar Yea _{Feb}	n r Retu n Mar	r ns (%) Apr	May	Jun	Jul	Aug	Sep	Oct	Nov	Dec	Year
2025	4.41	-0.52	-0.61										3.23%
2024	0.93	2.79	1.06	-1.34	1.05	-0.19	0.97	0.41	1.49	0.03	1.37	-0.97	7.79%
2023	3.01	-1.41	0.75	1.00	-0.23	0.45	1.59	-1.68	-1.49	-1.04	4.98	1.07	6.98%
2022	-3.00	0.60	0.22	-2.04	0.16	-5.04	2.39	0.48	-1.85	2.92	2.27	-0.17	-3.33%
2021	-1.35	0.63	2.01	1.89	2.12	1.35	0.84	1.18	-1.97	-1.44	-0.10	2.42	7.70%
2020	-0.13	-3.95	-9.79	3.36	3.86	0.85	1.92	1.26	-1.70	-0.03	7.90	1.61	4.15%
2019	2.70	1.58	1.31	2.25	-1.53	0.55	0.45	-1.35	1.26	0.95	1.75	1.15	11.54%
2018	1.88	-1.12	-0.59	1.77	1.55	0.94	0.76	0.44	0.13	-3.70	0.34	-2.22	0.02%

Growth of \$100,000 (Since Inception)



14% Alitis Growth Pool FTSE Canada Universe Bond 12% FTSE Canada All Corp Bond 10% S&P/TSX Capped Composite 8% MSCI World (\$C) 6% S&P/TSX Capped Real Estate Dow Jones US Real Estate (\$C) 4% S&P 500 (\$C) 2% 0% 0% 2% 4% 6% 8% 10% 12% 14% 16% 18%

Risk Statistics



Correlation

Index ²	1 yr	3 yr	5 yr
 Cdn Stocks 	0.71	0.85	0.80
 US Stocks 	0.58	0.78	0.75
 Real Estate 	0.45	0.71	0.68
 Cdn Bonds 	0.59	0.64	0.57

March 31, 2025

Alitis Growth Pool Class E

Investing in the Fund

Redemptions	
Min. Initial Investment	\$ 5,000
Frequency	Weekly
RSP Eligible	Yes

Min. Hold Period	None
Frequency	Weekly
Early Red. Charge	3% within
	90 days

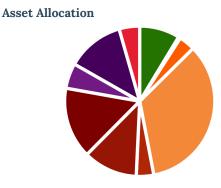
Partnerships

Fund Administrator	SGGG Fund Services
Primary Custodian	Aviso Financial
Trustee BNY	Trust Company of Canada
Auditor	KPMG

Alitis Investment Counsel

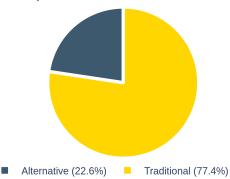
Improved investment performance requires improved strategies towards investment management. At Alitis, we understand this and have developed innovative, secure and high-performing investment portfolios for our valued clients.

Alitis Investment Counsel is a team of leading edge portfolio managers who understands the importance of reducing volatility (portfolio risk) and delivering solid returns.



Cash & Equivalents		8.7%
Fixed Income		0.4%
Private Debt	-	0.4%
Mortgage		
Equity		86.5%
Canadian Stocks		3.5%
Global Stocks		34.4%
European Stocks		3.8%
Other Americas Stocks		11.7%
Asia-Pacific Stocks		15.4%
Infrastructure		5.4%
Private Equity		12.3%
Real Estate		4.4%

Traditional/Alternative Allocation



Top 10 Holdings

Name	Percent
Dynamic Global Discovery Fund	10.0%
Edgepoint Global Portfolio	9.8%
Canoe Defensive Global Equity Fund	9.8%
iShares MSCI Brazil Capped ETF	8.1%
BNS Corp Tiered Inv Savings Account	7.0%
Eaglecrest Infrastructure Canada LP	5.4%
Unigestion Global Core Private Equity Fund	5.3%
iShares MSCI World ETF	4.8%
CAI Capital Partners VI LP	4.7%
iShares MSCI Australia ETF	4.5%
Total of Top 10 Holdings	69.4%

Disclaimers and Disclosures - Alitis Investment Counsel Inc. ("Alitis")

¹ Income may be comprised of amounts of Other Income, Foreign Income and Eligible Dividend Income. Future distributions may be materially different from historical distributions.

² Indexes referred to in order of Cdn Stocks, US Stocks, Real Estate and Cdn Bonds are: S&P/TSX Capped Composite TR Index, S&P 500 TR Index (\$C), S&P/TSX Capped Real Estate TR Index, and FTSE Canada Universe Bond Index.

This report is provided for informational purposes only and does not constitute an offer or solicitation to buy or sell any securities discussed herein to anyone in any jurisdiction where such offer or solicitation would be prohibited. The information contained in this report has been drawn from sources believed to be reliable but is not guaranteed to be accurate or complete. Alitis assumes no duty to update any information or opinion contained in this report. Unless otherwise noted, the indicated rates of return are the historical annual compounded returns for the period indicated, including changes in security value and the reinvestment of all distributions and do not take into account income taxes payable by any securityholder that would have reduced returns. The investments are not guaranteed; their values change frequently and past performance may not be repeated. Unless otherwise noted, risk refers to the annualized standard deviation of returns for the period indicated. All fund analytics, such as aggregated breakdowns and asset allocation, represent the approximate exposure to the underlying investments relevant to the analytic as of the date of this report.



Victoria	Campbell River	Comox
1480 Fort Street	101–909 Island Hwy	103-695 Aspen Rd
V8S 1Z5	V9W 2C2	V9M 3P5
1.800.667.2554	www.alitis.ca	info@alitis.ca

© 2025 Alitis Investment Counsel Inc. All rights reserved. Unauthorized use, distribution, duplication or disclosure, in whole or in part, or in any form or manner, without the prior written permission of Alitis is prohibited by law.