



Alitis Private Mortgage Fund

Asset Manager

Alitis Investment Counsel Inc.

Overview

A diversified portfolio of alternative investments with a focus on private residential and commercial mortgages

Fund Assets \$ 91,725,022

Inception Dates

Fund Jan 15 2014 Apr. 27, 2018 Class

Unit Price \$ 9.5470

Fund Code ALI403 - Class F

Other Fund Codes

ALI400 Class D ALI401 Class E

Fees

0.60% Management Fee Administrative Costs 0.22%

Distributions

Yield (12 month trailing) 9.10% Frequency Monthly \$0.061 / unit 3 Amount

Historical Taxable Distributions

	Income ¹	Cap. Gains
2022	\$ 0.76	
2023	\$ 0.87	
2024	\$ 0.88	\$ 0.00

Performance - Annualized

1 Month	3 Month	6 Month	1 Year	2 Year	3 Year	4 Year	5 Year	10 Year	Since Inception
0.69%	1.58%	3.45%	5.56%	7.08%	6.70%	7.07%	7.00%		6.90%

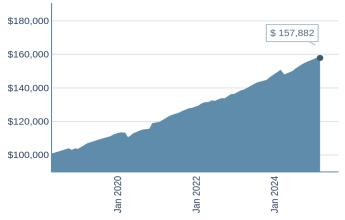
Standard Deviation - Annualized

1 Year	2 Year	3 Year	4 Year	5 Year	10 Year	Since Inception
2.52%	1.91%	1.69%	1.55%	2.36%		2.19%

Monthly & Calendar Year Returns (%)

	Jan	Feb	Mar	Apr	May	Jun	Jul	Aug	Sep	Oct	Nov	Dec	Year
2025	0.55	0.69											1.24%
2024	0.93	0.79	-1.75	0.58	0.43	0.69	1.03	1.08	0.62	0.59	0.62	0.34	6.06%
2023	0.76	0.69	0.48	0.72	0.56	0.68	1.00	0.34	0.40	0.34	1.10	0.99	8.36%
2022	0.43	0.99	0.47	0.12	0.70	-O.11	0.65	0.46	0.06	0.77	1.02	0.19	5.90%
2021	0.32	0.95	0.57	1.34	0.65	0.38	0.64	0.76	0.71	0.58	0.17	0.68	8.04%
2020	0.37	-0.05	-2.65	0.66	1.65	0.80	0.72	0.47	0.33	0.09	2.97	0.29	5.71%
2019	1.19	0.75	1.24	0.43	0.59	0.76	0.53	0.43	0.75	0.30	1.07	0.64	9.03%
2018					0.64	0.53	0.82	0.84	0.16	-0.94	0.92	-O.11	N/A

Growth of \$100,000 (Since Inception)



Risk Statistics



Risk / Return Chart - Trailing 5 Years

Risk



Correlation

	Index ²	1 yr	3 yr	5 yr
•	Cdn Stocks	-0.14	0.32	0.63
•	US Stocks	-0.15	0.31	0.44
•	Real Estate	O.11	0.40	0.67
	Cdn Bonds	0.12	0.28	0.26

Fund Analysis

8.984 Number of Mortgages 072 Avg Term Avg LTV 60.8% Avg Underlying Leverage 47.8% Currency 100% Canada

Investing in the Fund

RSP Eligible Yes Frequency Monthly Min. Initial Investment \$ 5,000 Status OM. Exempt Market. Continuous Offering Available BC AB SK MB ON NS

NB, PEI, YT, NWT, NU

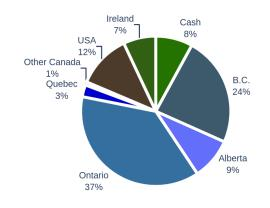
Redemptions

Min. Hold Period None Frequency Monthly Early Red. Charge 3% within 90 days 30 days Redemption Requests notice

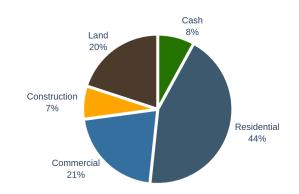
Partnerships

Fund Administrator SGGG Fund Services Primary Custodian Aviso Financial Trustee **BNY Trust Company** of Canada Auditor **KPMG**

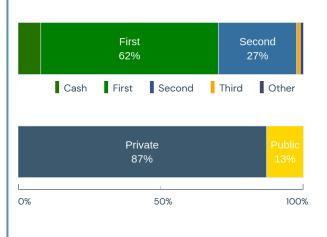
Regional Breakdown



Sector Exposure



Mortgage Type



Top 10 Holdings

Name	Percent
KingSett Senior Mortgage Fund LP	11.3%
KingSett High Yield Fund LP	9.5%
AMUR Capital Income Fund	8.9%
Timbercreek Real Estate Finance US LP	8.7%
Cambridge MIC	7.4%
Timbercreek Ireland Private Debt II	7.0%
KV Mortgage Fund	6.5%
Neighbourhood Holdings Income Trust I	5.9%
Cash (Canadian Dollars)	5.3%
Romspen Mortgage Investment Fund	5.2%
Total of Top 10 Holdings	75.7%

Disclaimers and Disclosures - Alitis Investment Counsel Inc. ("Alitis")

1 Income may be comprised of amounts of Other Income, Foreign Income and Eligible Dividend Income. Future distributions may be materially different from historical distributions.

² Indexes referred to in order of Cdn Stocks, US Stocks, Real Estate and Cdn Bonds are: S&P/TSX Capped Composite TR Index, S&P 500 TR Index (\$C), S&P/TSX Capped Real Estate TR Index, and FTSE Canada Universe Bond Index.

3 Distributions are paid at a fixed rate monthly, with annual top-up of income and annual distribution of capital gains. Distribution amounts are subject to change without notice.

Alitis Asset Management is a division of Alitis Investment Counsel Inc. This report is provided for informational purposes only and does not constitute an offer or solicitation to buy or sell any securities discussed herein to anyone in any jurisdiction where such offer or solicitation would be prohibited. The information contained in this report has been drawn from sources believed to be reliable but is not guaranteed to be accurate or complete. Alitis assumes no duty to update any information or opinion contained in this report. Unless otherwise noted, the indicated rates of return are the historical annual compounded returns for the period indicated, including changes in security value and the reinvestment of all distributions and do not take into account income taxes payable by any securityholder that would have reduced returns. The investments are not guaranteed; their values change frequently and past performance may not be repeated. Unless otherwise noted, risk refers to the annualized standard deviation of returns for the period indicated. All fund analytics, such as aggregated breakdowns and asset allocation, represent the approximate exposure to the underlying investments relevant to the analytic as of the date of this report.



Chris Kyer, CIM®

Senior Manager, Distribution ckyer@alitis.ca 1.416.938.4490

Victoria Office

1480 Fort Street Victoria, BC V8S 1Z5

Campbell River Office

101 - 909 Island Hwy Campbell River, BC V9W 2C2

1.800.667.2554 www.alitis.ca info@alitis.ca