Since

Inception

7.32%

Year 1.18%

-5.79%

6.70%

16.21%

13.91%

6.78%

10.18%

N/A

Since Inception

5.61%

Dec

-0.12

-3.54

4.61

2.10

0.80

1.33

0.75

Nov

1.18

0.43

0.97

3.38

075

0.82

2.86

# ALITIS INVESTMENT COUNSEL

# **Alitis Private RELP**

10 Year

5 Year

6.88%

10 Year

4 Year

7.20%

3 Year

3.55%

5 Year

6.55%

#### Asset Manager

P

1 Month

0.96%

1 Year

2.39%

2017

Alitis Investment Counsel Inc.

## d

erformance - Annualized
-------------------------

3 Month

0.68%

Standard Deviation - Annualized

2 Year

9.02%

6 Month

1.18%

1 Year

7.39%

2 Year

-2.54%

4 Year

7.31%

0.21

0.09

0.09

#### Overview

**Fund Assets** 

**Inception Dates** 

Fund

Class

**Unit Price** 

A diversified portfolio of alternative investments with a focus on private real estate and a tilt towards development projects

Monthly & Calendar Year Returns (	%)	)

¢ 01 017 010											
\$ 21,917,819		Jan	Feb	Mar	Apr	May	Jun	Jul	Aug	Sep	Oct
	2024	0.13	-0.09	0.46	-0.50	0.22	0.96				
	2023	0.17	-0.35	0.69	0.48	-0.81	-11.38	1.28	1.83	1.01	0.82
Apr. 18, 2017	2022	1.55	1.88	1.49	1.07	1.17	-0.25	1.53	-0.07	0.97	0.40
May. 26, 2017	2021	0.50	1.76	2.10	0.64	0.68	0.62	1.11	0.63	0.64	0.94
	2020	0.84	0.42	0.14	-0.04	0.20	0.38	1.65	0.81	0.98	2.30
	2019	0.57	-0.18	0.56	1.22	0.86	0.02	0.14	0.57	1.03	0.25
\$ 16.5638	2018	0.47	0.51	0.63	0.58	1.35	1.34	0.74	0.84	0.87	0.25

3 Year

8.05%

#### Fund Code ALI601 - Class E

May.

#### **Other Fund Codes**

ALI600	Class D

#### Fees

Management Fee	1.70%
Administrative Costs	

#### **Distribution Details**

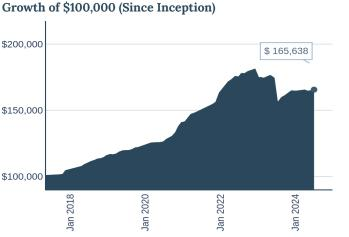
Yield (12 month trailing)

0.0%

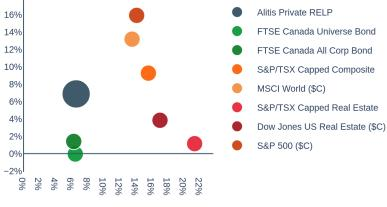
Return

## **Historical Taxable** Distributions<sup>1</sup>

No distributions in the three previous years. Notional distributions may have occurred, ask your Adviser or refer to the offering documents for further details on the distribution policy.



## Risk / Return Chart - Trailing 5 Years



#### **Risk Statistics**

0.29

0.22



#### Correlation

	Index <sup>2</sup>	1 yr	3 yr	5 yr
•	Cdn Stocks	-0.08	0.04	O.11
•	US Stocks	0.03	0.02	0.06
•	Real Estate	0.05	0.09	0.14
	Cdn Bonds	0.07	0.09	0.06

# June 30, 2024

# Alitis Private RELP Class E

## **Fund Analysis**

9
1
1

RSP Eligible	No
Frequency	Monthly
Min. Initial Investment	\$ 5,000

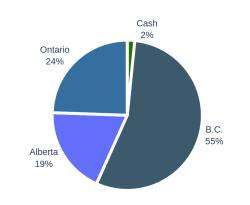
## Redemptions

Frequency	Annually
Early Red. Charge	None
Redemption Requests	365 days
	notice

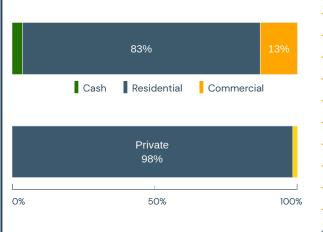
## Partnerships

Fund Administra	ator	SGGG Fund
		Services
Primary Custod	ian	Aviso Financial
Trustee	BNY	Trust Company of Canada
Auditor		KPMG
Legal Counsel		MLT Aikins

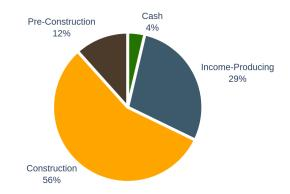




## **Property Type**



#### **Categories of Real Estate**



#### **Top 10 Holdings**

Name	Percent
Tenth Line (Ironclad Tenth Line LP)	24.4%
Mercury Block (EDGAR Mercury Block LP)	18.8%
Kinnaird (MHC Kinnaird Konversion LP)	11.8%
Mission Group Okanagan Real Estate LP	10.3%
Westurban Government Road LP	8.6%
Anthem 220 Bay Investments LP	8.1%
Anthem Class A Investment LP	7.1%
Anthem Metro Vancouver High-Rise Fund LP	5.7%
Cash (Canadian Dollars)	1.6%
Anthem Georgetown One LP	1.5%
Total of Top 10 Holdings	97.9%

#### Disclaimers and Disclosures - Alitis Investment Counsel Inc. ("Alitis")

<sup>1</sup>Income may be comprised of amounts of Other Income, Foreign Income and Eligible Dividend Income. Future distributions may be materially different from historical distributions.

<sup>2</sup> Indexes referred to in order of Cdn Stocks, US Stocks, Real Estate and Cdn Bonds are: S&P/TSX Capped Composite TR Index, S&P 500 TR Index (\$C), S&P/TSX Capped Real Estate TR Index, and FTSE Canada Universe Bond Index.

This report is provided for informational purposes only and does not constitute an offer or solicitation to buy or sell any securities discussed herein to anyone in any jurisdiction where such offer or solicitation would be prohibited. The information contained in this report has been drawn from sources believed to be reliable but is not guaranteed to be accurate or complete. Alitis assumes no duty to update any information or opinion contained in this report. Unless otherwise noted, the indicated rates of return are the historical annual compounded returns for the period indicated, including changes in security value and the reinvestment of all distributions and do not take into account income taxes payable by any securityholder that would have reduced returns. The investments are not guaranteed; their values change frequently and past performance may not be repeated. Unless otherwise noted, risk refers to the annualized standard deviation of returns for the period indicated. All fund analytics, such as aggregated breakdowns and asset allocation, represent the approximate exposure to the underlying investments relevant to the analytic as of the date of this report.

1 ~	Victoria	Campbell River	Comox
ALITIS	1480 Fort Street	101-909 Island Hwy	103-695 Aspen Rd
	V8S 1Z5	V9W 2C2	V9M 3P5
INVESTMENT COUNSEL	1.800.667.2554	www.alitis.ca	info@alitis.ca

© 2024 Alitis Investment Counsel Inc. All rights reserved. Unauthorized use, distribution, duplication or disclosure, in whole or in part, or in any form or manner, without the prior written permission of Alitis is prohibited by law.