

Alitis Private RELP

Asset Manager

Alitis Investment Counsel Inc.

Overview

A diversified portfolio of alternative investments with a focus on private real estate and a tilt towards development projects

Fund Assets \$ 21,806,879

Inception Dates

Fund Apr. 18, 2017
Class May. 26, 2017

Unit Price \$ 18.8038

Fund Code ALI600 - Class D

Other Fund Codes

ALI601 Class E

Fees

Management Fee 0%

Administrative Costs

Distribution Details

Yield (12 month trailing) 0.0%

Historical Taxable Distributions ¹

No distributions in the three previous years. Notional distributions may have occurred, ask your Adviser or refer to the offering documents for further details on the distribution policy.

Performance - Annualized

1 Month	3 Month	6 Month	1 Year	2 Year	3 Year	4 Year	5 Year	10 Year	Since Inception
2.30%	2.57%	3.50%	5.66%	0.67%	3.14%	6.56%	8.21%		8.61%

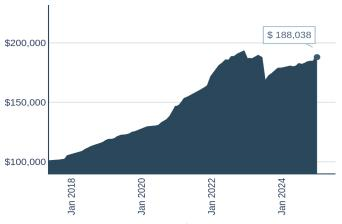
Standard Deviation - Annualized

1 Year	2 Year	3 Year	4 Year	5 Year	10 Year	Since Inception
2.49%	8.72%	7.66%	7.08%	6.57%		5.44%

Monthly & Calendar Year Returns (%)

		Jan	Feb	Mar	Apr	May	Jun	Jul	Aug	Sep	Oct	Nov	Dec	Year
	2024	0.26	0.05	0.62	-0.35	0.39	1.10	-0.36	0.61	0.67	0.23	0.03	2.30	5.66%
	2023	0.30	-0.22	0.87	0.63	-0.69	-11.23	1.42	1.97	1.18	0.96	1.31	0.06	-4.09%
	2022	1.64	1.96	1.58	1.18	1.25	-0.14	1.67	0.06	1.14	0.54	0.57	-3.37	8.27%
	2021	0.59	1.84	2.18	0.75	0.77	0.72	1.20	0.72	0.73	1.05	1.05	4.73	17.53%
	2020	0.94	0.52	0.23	0.06	0.29	0.48	1.75	0.90	1.07	2.29	3.48	2.20	15.10%
	2019	0.66	-0.09	0.66	1.32	0.95	0.12	0.24	0.67	1.12	0.35	0.85	0.90	8.02%
	2018	0.56	0.61	0.73	0.68	1.44	1.43	0.84	0.94	0.97	0.34	0.92	1.42	11.42%
	2017						0.31	0.19	0.19	0.31	0.39	2.95	0.84	N/A

Growth of \$100,000 (Since Inception)



Risk Statistics



Risk / Return Chart - Trailing 5 Years

Risk



Correlation

	Index ²	1 yr	3 yr	5 yr
•	Cdn Stocks	-0.54	-0.03	0.07
•	US Stocks	-0.15	-0.04	0.04
•	Real Estate	-0.26	-0.03	0.10
•	Cdn Bonds	-0.05	0.03	0.04

Dec. 31, 2024 Alitis Private RELP Class D

Fund Analysis

Apartment/Unit Count 3,181

Number of Projects/Buildings 19

Investing in the Fund

RSP Eligible No
Frequency Monthly
Min. Initial Investment \$ 5,000

Redemptions

Frequency Annually
Early Red. Charge None
Redemption Requests 365 days
notice

Partnerships

Fund Administrator SGGG Fund Services

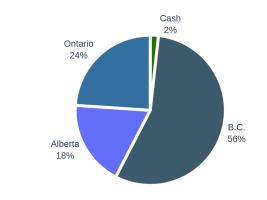
Primary Custodian Aviso Financial

Trustee BNY Trust Company of Canada

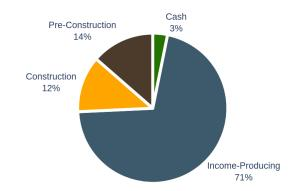
Auditor KPMG

Legal Counsel MLT Aikins

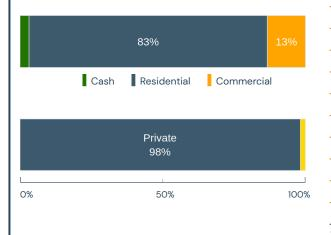
Regional Breakdown



Categories of Real Estate



Property Type



Top 10 Holdings

Name	Percent
Tenth Line (Ironclad Tenth Line LP)	23.9%
Mercury Block (EDGAR Mercury Block LP)	18.4%
Mission Group Okanagan Real Estate LP	12.4%
Kinnaird (MHC Kinnaird Konversion LP)	11.6%
Anthem 220 Bay Investments LP	8.6%
Westurban Government Road LP	8.6%
Anthem Class A Investment LP	6.6%
Anthem Metro Vancouver High-Rise Fund LP	5.0%
Anthem 6075 Wilson LP	1.8%
BNS Corp Tiered Inv Savings Account	1.6%
Total of Top 10 Holdings	98.4%

Disclaimers and Disclosures - Alitis Investment Counsel Inc. ("Alitis")

¹ Income may be comprised of amounts of Other Income, Foreign Income and Eligible Dividend Income. Future distributions may be materially different from historical distributions.

² Indexes referred to in order of Cdn Stocks, US Stocks, Real Estate and Cdn Bonds are: S&P/TSX Capped Composite TR Index, S&P 500 TR Index (\$C), S&P/TSX Capped Real Estate TR Index, and FTSE Canada Universe Bond Index.

This report is provided for informational purposes only and does not constitute an offer or solicitation to buy or sell any securities discussed herein to anyone in any jurisdiction where such offer or solicitation would be prohibited. The information contained in this report has been drawn from sources believed to be reliable but is not guaranteed to be accurate or complete. Alitis assumes no duty to update any information or opinion contained in this report. Unless otherwise noted, the indicated rates of return are the historical annual compounded returns for the period indicated, including changes in security value and the reinvestment of all distributions and do not take into account income taxes payable by any securityholder that would have reduced returns. The investments are not guaranteed; their values change frequently and past performance may not be repeated. Unless otherwise noted, risk refers to the annualized standard deviation of returns for the period indicated. All fund analytics, such as aggregated breakdowns and asset allocation, represent the approximate exposure to the underlying investments relevant to the analytic as of the date of this report.



Victoria	Campbell River	Comox			
1480 Fort Street	101-909 Island Hwy	103-695 Aspen Rd			
V8S 1Z5	V9W 2C2	V9M 3P5			
1.800.667.2554	www.alitis.ca	info@alitis.ca			