Since

Inception

11.89%

Year

6.92%

9.31%

10.19%

16.36%

12.66%

10.20%

14.32%

14.25%

Since Inception

2.22%

Dec

1.90

0.62

1.49

1.62

0.98

2.34

2.18

Nov

1.60

0.25

1.08

2.06

127

1.32

1.68

# ALITIS INVESTMENT COUNSEL

# **Alitis Private REIT**

10 Year

5 Year

11.83%

10 Year

#### Asset Manager

Alitis Investment Counsel Inc.

#### **Performance - Annualized**

3 Month

2.72%

2 Year

Standard Deviation - Annualized

6 Month

5.60%

3 Year

1 Year

12.27%

2 Year

8.96%

4 Year

3 Year

10.50%

5 Year

4 Year

12.91%

1 Month

1.47%

1 Year

\$100,000

Return

2018

Jan

#### **Overview**

A diversified portfolio of alternative investments with a focus on private real estate and a mix of income-producing and development projects

#### **Fund Assets** \$108,441,506

#### **Inception Dates**

Fund	Mar. 10, 2016
Class	Apr. 29, 2016
Unit Price	\$ 2119/13
Unit Price	\$ 21.1943

#### Fund Code ALI500 - Class D

#### **Other Fund Codes**

ALI501	Class E
ALI503	Class F
ALI504	Class A

#### Fees

Management Fee	0%
Administrative Costs	0.24%

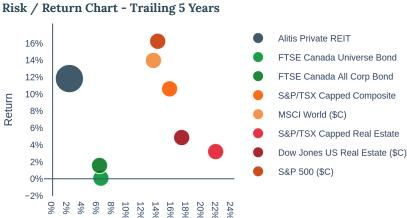
#### **Distribution Details**

Yield (12 month trailing) 0.00%

## **Historical Taxable** Distributions

	Income <sup>1</sup>	Cap. Gains
2021		\$ 0.79
2022		
2023		





2020

Jan

2022

Jan

2024

Jan



#### Correlation

	Index <sup>2</sup>	1 yr	3 yr	5 yr
•	Cdn Stocks	0.54	0.15	0.14
	US Stocks	0.19	-0.01	-0.00
•	Real Estate	0.58	0.21	0.24
	Cdn Bonds	0.58	0.05	-0.07

•		
Apartment/Unit Count	43	,870
Number of Projects/Building	ζS	288
Investing in the Fun	d	

RSP Eligible		Yes
Frequency	Monthly	
Min. Initial Investment		\$ 5,000
Status		npt Market, us Offering
Available	BC, AB, SK, I NB, PEI, Y	MB, ON, NS, (T, NWT, NU

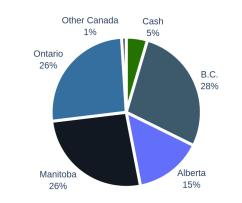
## Redemptions

Min. Hold Period	None
Frequency	Monthly
Early Red. Charge	Yes
Held for less than 1 year befo redemption notice given OR than 6 months' notice provid	less

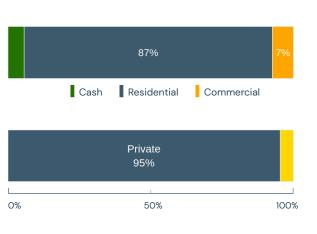
### Partnerships

Fund Administrator	SGGG Fund
	Services
Primary Custodian	Aviso Financial
Trustee BNY	Trust Company
	of Canada
Auditor	KPMG
Legal Counsel	MLT Aikins

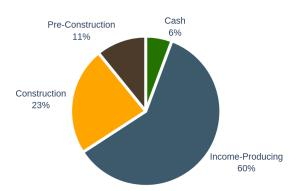
#### Regional Breakdown



### **Property Type**



#### **Categories of Real Estate**



### **Top 10 Holdings**

Name	Percent
The Onyx (Ironclad Pembina LP)	9.7%
The Cobalt (EDGAR Mercury Annex LP)	8.9%
Treanor Terrace (Ironclad Treanor LP)	8.9%
The Bravado (Ironclad Bridgewater LP)	8.7%
Starlight Cdn Residential Growth II	7.2%
Starlight Cdn Residential Growth I	5.8%
Allure (Ironclad Allure LP)	5.4%
Cash (Canadian Dollars)	4.6%
Tenth Line (Ironclad Tenth Line LP)	4.5%
Hatley Apartments (Belmont Landing LP)	3.5%
Total of Top 10 Holdings	67.3%

#### Disclaimers and Disclosures - Alitis Investment Counsel Inc. ("Alitis")

<sup>1</sup>Income may be comprised of amounts of Other Income, Foreign Income and Eligible Dividend Income. Future distributions may be materially different from historical distributions.

<sup>2</sup> Indexes referred to in order of Cdn Stocks, US Stocks, Real Estate and Cdn Bonds are: S&P/TSX Capped Composite TR Index, S&P 500 TR Index (\$C), S&P/TSX Capped Real Estate TR Index, and FTSE Canada Universe Bond Index.

This report is provided for informational purposes only and does not constitute an offer or solicitation to buy or sell any securities discussed herein to anyone in any jurisdiction where such offer or solicitation would be prohibited. The information contained in this report has been drawn from sources believed to be reliable but is not guaranteed to be accurate or complete. Alitis assumes no duty to update any information or opinion contained in this report. Unless otherwise noted, the indicated rates of return are the historical annual compounded returns for the period indicated, including changes in security value and the reinvestment of all distributions and do not take into account income taxes payable by any securityholder that would have reduced returns. The investments are not guaranteed; their values change frequently and past performance may not be repeated. Unless otherwise noted, risk refers to the annualized standard deviation of returns for the period indicated. All fund analytics, such as aggregated breakdowns and asset allocation, represent the approximate exposure to the underlying investments relevant to the analytic as of the date of this report.

1	Victoria	<b>Campbell River</b>	Comox
ALITIS	1480 Fort Street	101-909 Island Hwy	103-695 Aspen Rd
	V8S 1Z5	V9W 2C2	V9M 3P5
INVESTMENT COUNSEL	1.800.667.2554	www.alitis.ca	info@alitis.ca

© 2024 Alitis Investment Counsel Inc. All rights reserved. Unauthorized use, distribution, duplication or disclosure, in whole or in part, or in any form or manner, without the prior written permission of Alitis is prohibited by law.