ALITIS

Alitis Private REIT

Asset Manager

Performance - Annualized

Alitis Investment Counsel Inc.

Overview

A diversified portfolio of alternative investments with a focus on private real estate and a mix of income-producing and development projects

Fund	Assets	\$ 113,969,846
runa	Assets	\$ 113,969,846

Inception Dates

Unit Price	\$ 21.8854

Fund Code ALI500 - Class D

ALISOU - CIAS

ALI501	Class E
ALI503	Class F
ALI504	Class A

T	-	_	_
н	е	е	S.

Management Fee	0%
Administrative Costs	0.25%

Distribution Details

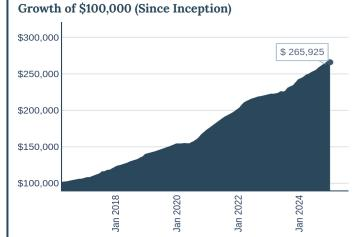
Yield (12 month trailing) 0.00%

Historical	Taxable
Distributi	ons

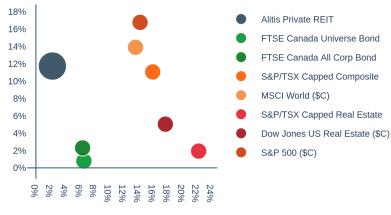
	Income ¹	Cap. Gains
2022		
2023		
2024		

Return

1 Month	1 3 M	/Ionth	6 Mon	th	1 Year	2 Year	3 Ye	ar	4 Year	5 Year	10	Year	Since Inception
0.46%	2	.33%	5.359	%	10.40%	9.84%	9.96	%	11.52%	11.74%			11.82%
Standard	Deviat	ion - An	nualize	d									
1 Year		2 Year	:	3 Year	4	4 Year	5	Year		10 Year		Since	Inception
1.14%		1.91%		1.86%		1.85%	2.	25%				2	2.19%
Monthly	& Calen	dar Yea	r Retur	ns (%))								
	Jan	Feb	Mar	Apr	May	Jun	Jul	Aug	Sep	Oct	Nov	Dec	Year
2024	0.62	0.62	1.33	0.45	1.01	0.68	0.54	1.47	0.91	0.89	0.96	0.46	10.40%
2023	0.21	-0.08	0.09	0.51	0.99	-0.24	0.75	1.80	0.91	0.51	1.60	1.90	9.31%
2022	1.20	1.95	1.55	1.01	0.96	0.38	0.65	0.46	0.27	0.45	0.25	0.62	10.19%
2021	1.36	1.47	1.34	1.95	1.46	0.91	1.30	0.74	0.86	1.29	1.08	1.49	16.36%
2020	-0.39	0.45	0.27	O.11	-0.39	1.21	1.20	1.34	1.57	2.99	2.06	1.62	12.66%
2019	0.21	0.58	0.84	1.00	1.01	0.60	0.91	0.99	0.77	0.60	1.27	0.98	10.20%
2018	1.03	0.44	0.88	0.95	0.93	1.50	0.70	0.88	1.00	1.50	1.32	2.34	14.32%
2017	0.35	-0.00	1.54	0.44	2.15	0.92	2.27	0.16	1.70	0.06	1.68	2.18	14.25%



Risk / Return Chart - Trailing 5 Years



Risk Statistics



Correlation

	Index ²	1 yr	3 yr	5 yr
•	Cdn Stocks	0.41	0.15	0.15
•	US Stocks	0.14	-0.04	-0.00
	Real Estate	0.34	0.18	0.24
	Cdn Bonds	0.31	0.04	-0.07

Fund Analysis

Apartment/Unit Count	43	,870
Number of Projects/Building	ζs	288
Investing in the Fun	d	

RSP Eligible		Yes
Frequency		Monthly
Min. Initial Ir	ivestment	\$ 5,000
Status		mpt Market, ous Offering
Available		MB, ON, NS, YT, NWT, NU

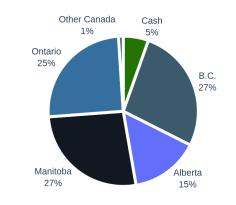
Redemptions

Min. Hold Period	None
Frequency	Monthly
Early Red. Charge	Yes
Held for less than 1 year befor redemption notice given OR le than 6 months' notice provide	ess

Partnerships

Fund Administrat	or SGGG Fund
	Services
Primary Custodia	an Aviso Financial
Trustee B	NY Trust Company
	of Canada
Auditor	KPMG
Legal Counsel	MLT Aikins

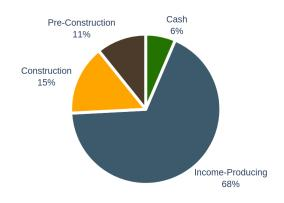
Regional Breakdown



Property Type



Categories of Real Estate



Top 10 Holdings

Name	Percent
The Onyx (Ironclad Pembina LP)	9.7%
The Cobalt (EDGAR Mercury Annex LP)	9.3%
The Bravado (Ironclad Bridgewater LP)	8.7%
Treanor Terrace (Ironclad Treanor LP)	8.6%
Starlight Cdn Residential Growth II	7.0%
Allure (Ironclad Allure LP)	5.8%
Starlight Cdn Residential Growth I	5.6%
Tenth Line (Ironclad Tenth Line LP)	4.4%
BNS Corp Tiered Inv Savings Account	4.2%
Hatley Apartments (Belmont Landing LP)	3.7%
Total of Top 10 Holdings	67.0%

Disclaimers and Disclosures - Alitis Investment Counsel Inc. ("Alitis")

¹ Income may be comprised of amounts of Other Income, Foreign Income and Eligible Dividend Income. Future distributions may be materially different from historical distributions.

² Indexes referred to in order of Cdn Stocks, US Stocks, Real Estate and Cdn Bonds are: S&P/TSX Capped Composite TR Index, S&P 500 TR Index (\$C), S&P/TSX Capped Real Estate TR Index, and FTSE Canada Universe Bond Index.

This report is provided for informational purposes only and does not constitute an offer or solicitation to buy or sell any securities discussed herein to anyone in any jurisdiction where such offer or solicitation would be prohibited. The information contained in this report has been drawn from sources believed to be reliable but is not guaranteed to be accurate or complete. Alitis assumes no duty to update any information or opinion contained in this report. Unless otherwise noted, the indicated rates of return are the historical annual compounded returns for the period indicated, including changes in security value and the reinvestment of all distributions and do not take into account income taxes payable by any securityholder that would have reduced returns. The investments are not guaranteed; their values change frequently and past performance may not be repeated. Unless otherwise noted, risk refers to the annualized standard deviation of returns for the period indicated. All fund analytics, such as aggregated breakdowns and asset allocation, represent the approximate exposure to the underlying investments relevant to the analytic as of the date of this report.

1 ~	Victoria	Campbell River	Comox	
ALITIS	1480 Fort Street	101-909 Island Hwy	103-695 Aspen Rd	
	V8S 1Z5	V9W 2C2	V9M 3P5	
INVESTMENT COUNSEL	1.800.667.2554	www.alitis.ca	info@alitis.ca	

© 2025 Alitis Investment Counsel Inc. All rights reserved. Unauthorized use, distribution, duplication or disclosure, in whole or in part, or in any form or manner, without the prior written permission of Alitis is prohibited by law.