

# Alitis Private Mortgage Fund

#### **Asset Manager**

Alitis Investment Counsel Inc.

#### Overview

A diversified portfolio of alternative investments with a focus on private residential and commercial mortgages

**Fund Assets** \$ 90,333,290

## **Inception Dates**

Fund Jan. 15, 2014 Class Jan. 31, 2014

**Unit Price** \$ 10.0345

Fund Code ALI400 - Class D

#### **Other Fund Codes**

ALI401 Class E ALI403 Class F

#### Fees

Management Fee 0%
Administrative Costs 0.18%

#### **Distributions**

Yield (12 month trailing) 9.72%

Frequency Monthly

Amount \$0.074 / unit <sup>3</sup>

## Historical Taxable Distributions

	Income <sup>1</sup>	Cap. Gains
2022	\$ 0.88	
2023	\$ 0.99	
2024	\$ 0.97	\$ 0.00

#### Performance - Annualized

1 Month	3 Month	6 Month	1 Year	2 Year	3 Year	4 Year	5 Year	10 Year	Since Inception
0.39%	1.73%	4.68%	6.75%	7.95%	7.60%	7.94%	7.67%	8.28%	8.07%

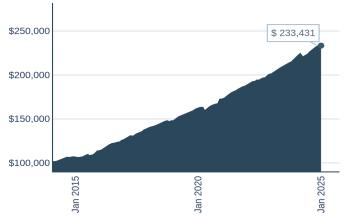
#### Standard Deviation - Annualized

1 Year	2 Year	3 Year	4 Year	5 Year	10 Year	Since Inception
2.56%	1.91%	1.70%	1.57%	2.40%	2.18%	2.15%

## Monthly & Calendar Year Returns (%)

		Jan	Feb	Mar	Apr	May	Jun	Jul	Aug	Sep	Oct	Nov	Dec	Year
	2024	0.97	0.84	-1.69	0.63	0.49	0.74	1.07	1.14	0.67	0.64	0.68	0.39	6.75%
	2023	0.84	0.77	0.58	0.80	0.61	0.74	1.05	0.39	0.46	0.39	1.15	1.05	9.20%
	2022	0.49	1.06	0.53	0.19	0.76	-0.04	0.73	0.54	0.16	0.85	1.10	0.29	6.89%
	2021	0.35	1.12	0.62	1.42	0.72	0.46	0.71	0.83	0.78	0.66	0.23	0.76	8.99%
	2020	0.44	0.02	-2.59	0.73	1.72	0.87	0.79	0.54	0.39	0.15	3.11	0.32	6.59%
	2019	1.25	0.82	1.30	0.50	0.66	0.82	0.60	0.50	0.82	0.37	1.14	0.71	9.91%
	2018	0.44	0.28	0.43	0.83	0.74	0.60	0.91	0.91	0.26	-0.88	0.98	-0.05	5.58%
	2017	1.29	1.10	0.88	-0.34	0.46	1.63	0.59	0.40	1.13	1.36	0.87	0.88	10.75%

## Growth of \$100,000 (Since Inception)



## **Risk Statistics**



## Risk / Return Chart - Trailing 10 Years

Risk



#### Correlation

	Index <sup>2</sup>	1 yr	3 yr	5 yr
•	Cdn Stocks	-0.14	0.31	0.63
•	US Stocks	-0.04	0.28	0.46
•	Real Estate	0.10	0.39	0.67
•	Cdn Bonds	0.00	0.27	0.23

### **Fund Analysis**

Number of Mortgages 9,038

Avg Term 0.78

Avg LTV 62.3%

Avg Underlying Leverage 48.0%

Currency 100% Canada

### Investing in the Fund

RSP Eligible Yes

Frequency Monthly

Min. Initial Investment \$ 5,000

Status OM, Exempt Market,
Continuous Offering

Available BC AR SK MB ON NS

NB, PEI, YT, NWT, NU

## Redemptions

Min. Hold Period None
Frequency Monthly
Early Red. Charge 3% within 90 days
Redemption Requests 30 days notice

#### **Partnerships**

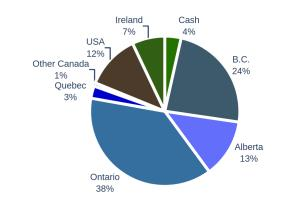
Fund Administrator SGGG Fund Services

Primary Custodian Aviso Financial

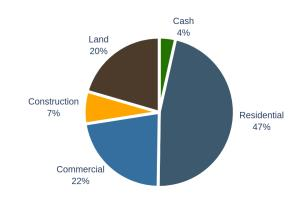
Trustee BNY Trust Company of Canada

Auditor KPMG

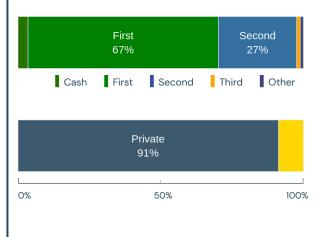
## Regional Breakdown



#### **Sector Exposure**



## Mortgage Type



## **Top 10 Holdings**

Name	Percent
KingSett Senior Mortgage Fund LP	11.4%
KingSett High Yield Fund LP	9.4%
AMUR Capital Income Fund	9.0%
Timbercreek Real Estate Finance US LP	8.8%
Cambridge MIC	7.5%
Timbercreek Ireland Private Debt II	7.1%
KV Mortgage Fund	6.6%
Neighbourhood Holdings Income Trust I	6.0%
Romspen Mortgage Investment Fund	5.3%
KV Loan 004 Victoria	3.9%
Total of Top 10 Holdings	75.0%

#### Disclaimers and Disclosures - Alitis Investment Counsel Inc. ("Alitis")

<sup>1</sup> Income may be comprised of amounts of Other Income, Foreign Income and Eligible Dividend Income. Future distributions may be materially different from historical distributions.

<sup>2</sup> Indexes referred to in order of Cdn Stocks, US Stocks, Real Estate and Cdn Bonds are: S&P/TSX Capped Composite TR Index, S&P 500 TR Index (\$C), S&P/TSX Capped Real Estate TR Index, and FTSE Canada Universe Bond Index.

3 Distributions are paid at a fixed rate monthly, with annual top-up of income and annual distribution of capital gains. Distribution amounts are subject to change without notice.

This report is provided for informational purposes only and does not constitute an offer or solicitation to buy or sell any securities discussed herein to anyone in any jurisdiction where such offer or solicitation would be prohibited. The information contained in this report has been drawn from sources believed to be reliable but is not guaranteed to be accurate or complete. Alitis assumes no duty to update any information or opinion contained in this report. Unless otherwise noted, the indicated rates of return are the historical annual compounded returns for the period indicated, including changes in security value and the reinvestment of all distributions and do not take into account income taxes payable by any securityholder that would have reduced returns. The investments are not guaranteed; their values change frequently and past performance may not be repeated. Unless otherwise noted, risk refers to the annualized standard deviation of returns for the period indicated. All fund analytics, such as aggregated breakdowns and asset allocation, represent the approximate exposure to the underlying investments relevant to the analytic as of the date of this report.

¥7: -4 ---: -



victoria	Campbell River	Comox
1480 Fort Street	101-909 Island Hwy	103-695 Aspen Rd
V8S 1Z5	V9W 2C2	V9M 3P5
1.800.667.2554	www.alitis.ca	info@alitis.ca

Camanhall Diasan