

Alitis Growth Pool

Asset Manager

Alitis Investment Counsel Inc.

Overview

A growth-oriented portfolio with a mix of traditional and alternative investments

Fund Assets \$ 27,795,043

Inception Dates

Fund Sep. 24, 2009 Class Dec. 11, 2009

Unit Price \$ 13.1642

Fund Code ALI301 - Class E

Other Fund Codes

ALI300 Class D

Fees

Management Fee 1.30%
Administrative Costs 0.56%

Distribution Details

Yield (12 month trailing) 0.60%

Historical Taxable Distributions

	Income 1	Cap. Gains
2021	\$ 0.44	\$ 0.43
2022		
2023	\$ 0.07	

Performance - Annualized

1 Month	3 Month	6 Month	1 Year	2 Year	3 Year	4 Year	5 Year	10 Year	Since Inception
0.41%	1.20%	1.96%	9.40%	8.01%	2.64%	6.14%	5.23%	5.53%	5.33%

Standard Deviation - Annualized

1 Year	2 Year	3 Year	4 Year	5 Year	10 Year	Since Inception
6.26%	5.96%	6.76%	7.29%	8.55%	7.10%	6.24%

Monthly & Calendar Year Returns (%)

	Jan	Feb	Mar	Apr	May	Jun	Jul	Aug	Sep	Oct	Nov	Dec	Year
2024	0.93	2.79	1.06	-1.34	1.05	-0.19	0.97	0.41					5.77%
2023	3.01	-1.41	0.75	1.00	-0.23	0.45	1.59	-1.68	-1.49	-1.04	4.98	1.07	6.98%
2022	-3.00	0.60	0.22	-2.04	0.16	-5.04	2.39	0.48	-1.85	2.92	2.27	-O.17	-3.33%
2021	-1.35	0.63	2.01	1.89	2.12	1.35	0.84	1.18	-1.97	-1.44	-0.10	2.42	7.70%
2020	-0.13	-3.95	-9.79	3.36	3.86	0.85	1.92	1.26	-1.70	-0.03	7.90	1.61	4.15%
2019	2.70	1.58	1.31	2.25	-1.53	0.55	0.45	-1.35	1.26	0.95	1.75	1.15	11.54%
2018	1.88	-1.12	-0.59	1.77	1.55	0.94	0.76	0.44	0.13	-3.70	0.34	-2.22	0.02%
2017	1.12	0.03	1.52	0.10	0.59	-0.92	0.10	-0.76	3.37	1.29	1.75	1.60	10.15%

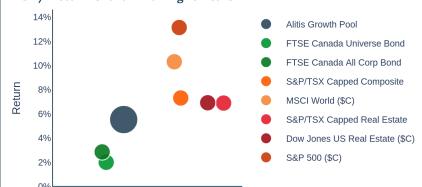
Growth of \$100,000 (Since Inception)

\$250,000 \$200,000 \$150,000 \$100,000 \$100,000 \$100,000

Risk Statistics



Risk / Return Chart - Trailing 10 Years



8% 10% 12% 14% 16% 18%

Risk

Correlation

	Index ²	1 yr	3 yr	5 yr
•	Cdn Stocks	0.83	0.79	0.87
•	US Stocks	0.84	0.78	0.78
•	Real Estate	0.64	0.71	0.79
	Cdn Bonds	0.68	0.67	0.50

Aug. 31, 2024 Alitis Growth Pool Class E

Investing in the Fund

RSP Eligible	Yes
Frequency	Weekly
Min. Initial Investment	\$ 5,000

Redemptions

Min. Hold Period	None
Frequency	Weekly
Early Red. Charge	3% within
	90 davs

Partnerships

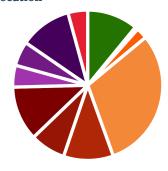
Fund Administrator	SGGG Fund
	Services
Primary Custodian	Aviso Financial
Trustee BNY	Trust Company
	of Canada
Δuditor	KPMG

Alitis Investment Counsel

Improved investment performance requires improved strategies towards investment management. At Alitis, we understand this and have developed innovative, secure and high-performing investment portfolios for our valued clients.

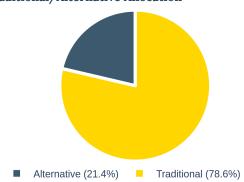
Alitis Investment Counsel is a team of leading edge portfolio managers who understands the importance of reducing volatility (portfolio risk) and delivering solid returns.

Asset Allocation



Cash & Equivalents		11.0%
Fixed Income		0.6%
Private Debt	-	0.6%
Mortgage	•	
Equity		84.2%
Canadian Stocks	•	2.4%
Global Stocks	•	30.5%
European Stocks	•	10.8%
Other Americas Stocks	•	7.6%
Asia-Pacific Stocks	•	11.8%
Alternative Equity	•	4.7%
Infrastructure	•	5.3%
Private Equity	•	11.2%
Real Estate	•	4.2%

Traditional/Alternative Allocation



Top 10 Holdings

Name	Percent
Canoe Defensive Global Equity Fund	10.3%
Dynamic Global Discovery Fund	10.1%
Edgepoint Global Portfolio	10.1%
BNS Corp Tiered Inv Savings Account	7.3%
iShares MSCI Brazil Capped ETF	5.7%
Eaglecrest Infrastructure Canada LP	5.3%
Unigestion Global Core Private Equity Fund	4.8%
EHP Advantage Alternative Fund	4.7%
CAI Capital Partners VI LP	3.7%
iShares MSCI Japan ETF	3.4%
Total of Top 10 Holdings	65.3%

Disclaimers and Disclosures - Alitis Investment Counsel Inc. ("Alitis")

¹ Income may be comprised of amounts of Other Income, Foreign Income and Eligible Dividend Income. Future distributions may be materially different from historical distributions.

² Indexes referred to in order of Cdn Stocks, US Stocks, Real Estate and Cdn Bonds are: S&P/TSX Capped Composite TR Index, S&P 500 TR Index (\$C), S&P/TSX Capped Real Estate TR Index, and FTSE Canada Universe Bond Index.

This report is provided for informational purposes only and does not constitute an offer or solicitation to buy or sell any securities discussed herein to anyone in any jurisdiction where such offer or solicitation would be prohibited. The information contained in this report has been drawn from sources believed to be reliable but is not guaranteed to be accurate or complete. Alitis assumes no duty to update any information or opinion contained in this report. Unless otherwise noted, the indicated rates of return are the historical annual compounded returns for the period indicated, including changes in security value and the reinvestment of all distributions and do not take into account income taxes payable by any securityholder that would have reduced returns. The investments are not guaranteed; their values change frequently and past performance may not be repeated. Unless otherwise noted, risk refers to the annualized standard deviation of returns for the period indicated. All fund analytics, such as aggregated breakdowns and asset allocation, represent the approximate exposure to the underlying investments relevant to the analytic as of the date of this report.



Victoria	Campbell River	Comox
1480 Fort Street	101-909 Island Hwy	103-695 Aspen Rd
V8S 1Z5	V9W 2C2	V9M 3P5
1800.667.2554	www.alitis.ca	info@alitis.ca