# ALITIS INVESTMENT COUNSEL

# **Alitis Growth Pool**

#### Asset Manager

**Performance - Annualized** 

Alitis Investment Counsel Inc.

#### **Overview**

A growth-oriented portfolio with a mix of traditional and alternative investments

Fund Assets

# \$ 27,318,785

Inception D	ates
-------------	------

Fund	Sep. 24, 2009
Class	Dec. 11, 2009

**Unit Price** \$ 13.9724

Fund	Code	ALI300 - Class D

#### **Other Fund Codes**

ALI301 Class E

#### Fees

0% Management Fee Administrative Costs 0.48%

## **Distribution Details**

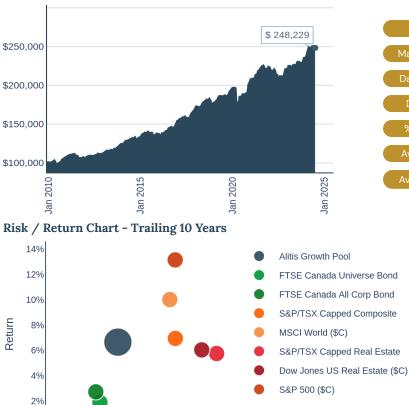
Yield (12 month trailing) 2.14%

# **Historical Taxable** Distributions

	Income <sup>1</sup>	Cap. Gains
2021	\$ 0.47	\$ O.43
2022	\$ 0.08	\$ 0.10
2023	\$ 0.25	

1 Mont	h 31	Month	6 Mont	:h 1	Year	2 Year	3 Ye	ear	4 Year	5 Year	10 Y	ear	Since Inception
-0.07%	б —	0.15%	5.03%	5 9	.25%	10.32%	4.20	0%	7.93%	6.04%	6.65	5%	6.43%
Standar	d Devia	tion - A	nnualiz	ed									
1 Yea	ar	2 Year	•	3 Year		4 Year		5 Year		10 Year		Since In	ception
6.80	%	6.07%		6.78%		7.32%		8.59%		7.07%		6.2	4%
Monthly	/ & Cale	endar Ye	ar Retu	<b>rns (%</b> )	)								
	Jan	Feb	Mar	Apr	May	Jun	Jul	Aug	Sep	Oct	Nov	Dec	Year
2024	1.03	2.90	1.19	-1.24	1.18	-0.07							5.03%
2023	3.12	-1.31	0.88	1.10	-0.13	0.58	1.70	-1.58	-1.36	-0.94	5.09	1.21	8.46%
2022	-2.92	0.69	0.31	-1.93	0.25	-4.94	2.52	0.59	-1.71	3.03	2.38	-0.04	-2.07%
2021	-1.26	0.72	2.10	2.01	2.07	1.45	0.93	1.27	-1.88	-1.33	-0.01	2.53	8.80%
2020	-0.03	-3.87	-9.71	3.45	3.98	0.95	2.02	1.31	-1.58	0.09	7.99	1.72	5.37%
2019	2.78	1.67	1.42	2.34	-1.43	0.64	0.54	-1.24	1.35	1.04	1.87	1.25	12.84%
2018	1.97	-1.03	-0.48	1.86	1.61	1.05	0.84	0.55	0.22	-3.61	0.45	-2.12	1.16%
2017	1.08	0.22	1.56	0.19	0.68	-0.81	0.19	-0.67	3.48	1.35	1.82	1.70	11.27%

# Growth of \$100,000 (Since Inception)



#### **Risk Statistics**



# Correlation

Index <sup>2</sup>	1 yr	3 yr	5 yr
Cdn Stocks	0.89	0.79	0.87
US Stocks	0.82	0.78	0.78
Real Estate	0.73	0.74	0.79
Cdn Bonds	0.62	0.67	0.48

# June 30, 2024

# Alitis Growth Pool Class D

# Investing in the Fund

0
ly
es

Min. Hold Period	None
Frequency	Weekly
Early Red. Charge	3% within 90 days
	00 00,00

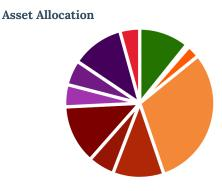
## Partnerships

Fund Administrator	SGGG Fund Services
Primary Custodian	Aviso Financial
Trustee BNY Auditor	Trust Company of Canada KPMG

### Alitis Investment Counsel

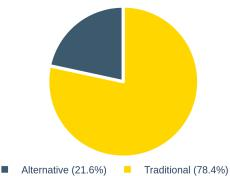
Improved investment performance requires improved strategies towards investment management. At Alitis, we understand this and have developed innovative, secure and high-performing investment portfolios for our valued clients.

Alitis Investment Counsel is a team of leading edge portfolio managers who understands the importance of reducing volatility (portfolio risk) and delivering solid returns.



Cash & Equivalents		10.8%
Fixed Income		0.7%
Private Debt	•	0.7%
Mortgage		
Equity		84.3%
Canadian Stocks	•	2.7%
Global Stocks		30.6%
European Stocks		11.1%
Other Americas Stocks	•	5.7%
Asia-Pacific Stocks	•	12.7%
Alternative Equity		4.8%
Infrastructure		5.4%
Private Equity	•	11.3%
Real Estate		4.3%





#### **Top 10 Holdings**

Name	Percent
Dynamic Global Discovery Fund	10.5%
Canoe Defensive Global Equity Fund	10.3%
Edgepoint Global Portfolio	9.7%
BNS Corp Tiered Inv Savings Account	7.2%
iShares MSCI Brazil Capped ETF	5.7%
Eaglecrest Infrastructure Canada LP	5.4%
EHP Advantage Alternative Fund	4.8%
Unigestion Global Core Private Equity Fund	4.8%
iShares MSCI Japan ETF	4.0%
iShares MSCI Poland Capped ETF	3.7%
Total of Top 10 Holdings	66.1%

#### Disclaimers and Disclosures - Alitis Investment Counsel Inc. ("Alitis")

<sup>1</sup> Income may be comprised of amounts of Other Income, Foreign Income and Eligible Dividend Income. Future distributions may be materially different from historical distributions.

<sup>2</sup> Indexes referred to in order of Cdn Stocks, US Stocks, Real Estate and Cdn Bonds are: S&P/TSX Capped Composite TR Index, S&P 500 TR Index (\$C), S&P/TSX Capped Real Estate TR Index, and FTSE Canada Universe Bond Index.

This report is provided for informational purposes only and does not constitute an offer or solicitation to buy or sell any securities discussed herein to anyone in any jurisdiction where such offer or solicitation would be prohibited. The information contained in this report has been drawn from sources believed to be reliable but is not guaranteed to be accurate or complete. Alitis assumes no duty to update any information or opinion contained in this report. Unless otherwise noted, the indicated rates of return are the historical annual compounded returns for the period indicated, including changes in security value and the reinvestment of all distributions and do not take into account income taxes payable by any securityholder that would have reduced returns. The investments are not guaranteed; their values change frequently and past performance may not be repeated. Unless otherwise noted, risk refers to the annualized standard deviation of returns for the period indicated. All fund analytics, such as aggregated breakdowns and asset allocation, represent the approximate exposure to the underlying investments relevant to the analytic as of the date of this report.



Victoria	<b>Campbell River</b>	Comox
1480 Fort Street	101-909 Island Hwy	103-695 Aspen Rd
V8S 1Z5	V9W 2C2	V9M 3P5
1.800.667.2554	www.alitis.ca	info@alitis.ca

© 2024 Alitis Investment Counsel Inc. All rights reserved. Unauthorized use, distribution, duplication or disclosure, in whole or in part, or in any form or manner, without the prior written permission of Alitis is prohibited by law.