#### Jan. 31, 2025 Class A

## ALITIS ASSET MANAGEMENT

# **Alitis Private REIT**

#### Asset Manager

Alitis Investment Counsel Inc.

#### **Performance - Annualized**

#### **Overview**

A diversified portfolio of alternative investments with a focus on private real estate and a mix of income-producing and development projects

**Fund Assets** \$ 114,541,450

#### **Inception Dates**

Fund	Mar. 10, 2016
Class	Oct. 30, 2020

**Unit Price** \$13.9260

```
Fund Code ALI504 - Class A
```

#### **Other Fund Codes**

```
ALI500
               Class D
               Class E
ALI501
               Class F
ALI503
```

#### Fees

Management Fee	2.60%
Administrative Costs	0.51%

### **Distribution Details**

Yield (12 month trailing) 0.00%

## **Historical Taxable** Distributions

	Income <sup>1</sup>	Cap. Gains
2022		
2023		
2024		

1 Month	3 1	Month	6 Mon	th	1 Year	2 Year	3 Ye	ar	4 Year	5 Year	10 Y	lear	Since Inception
0.35%	1.	.24%	3.82%	6	7.15%	6.86%	6.65	%	8.33%				8.93%
tandard	Deviati	ion - An	nualized	1									
1 Year		2 Year	3	Year		4 Year	5	Year		10 Year		Since I	nception
1.08%		1.85%	1	.86%		1.87%						1.9	4%
onthly 8	& Calen	dar Year	Return	ns (%)									
	Jan	Feb	Mar	Apr	May	Jun	Jul	Aug	Sep	Oct	Nov	Dec	Year
2025	0.35												0.35%
2024	0.41	0.39	1.05	0.22	0.72	0.44	0.34	1.19	0.69	0.66	0.68	0.20	7.22%
2023	-0.01	-0.30	-0.19	0.29	0.76	-0.52	0.53	1.57	0.62	0.29	1.37	1.60	6.14%
2022	1.02	1.75	1.37	0.79	0.78	0.18	0.42	0.24	-0.01	0.22	0.03	0.32	7.33%
2021	1.19	1.28	1.16	1.71	1.27	0.70	1.11	0.57	0.69	1.06	0.90	1.27	13.71%
2020											1.85	1.41	N / A
owth o	f \$100,0	000 (Sin	ce Incep	otion)					Risk Sta	atistics			
60,000						\$ 143,950	)		M	lax. Drawd	own		-0.52%
									Max	. Drawdow	n Date	Ju	n 30, 2023
40,000									Day	's Peak to <sup>-</sup>	Trough		35 days
20,000									Da	ays to Reco	overy		28 days
									%	Positive M	onths		90.2%
00,000									Avg	. Positive I	Return		0.82%
	T707 II	n 2022	n 2023		n 2024		c202 0		Avg	. Negative	Return		-0.21%

Jan

#### Risk / Return Chart - Trailing 3 Years

Jan

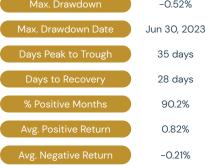
Jan

Return



Jan

Jan



#### Correlation

Index <sup>2</sup>	1 yr	3 yr	5 yr
Cdn Stocks	0.36	0.15	
<ul> <li>US Stocks</li> </ul>	0.12	-0.02	
<ul> <li>Real Estate</li> </ul>	0.36	0.21	
<ul> <li>Cdn Bonds</li> </ul>	0.22	0.06	

## **Fund Analysis**

Investing in the Fund	
Number of Projects/Buildings	309
Apartment/Unit Count 49	9,174

## Investing in the Fund

RSP Eligible		Yes
Frequency		Monthly
Min. Initial In	vestment	\$ 5,000
Status		npt Market, us Offering
Available	BC, AB, SK, I NB, PEI, Y	MB, ON, NS, /T, NWT, NU

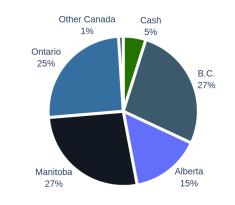
## Redemptions

Min. Hold Period	None
Frequency	Monthly
Early Red. Charge	Yes
Held for less than 1 year befor redemption notice given OR I than 6 months' notice provide	ess

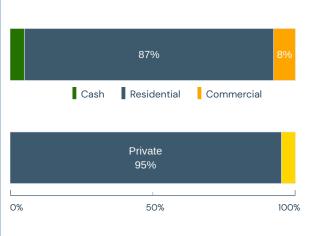
## Partnerships

Fund Administrator	SGGG Fund
	Services
Primary Custodian	Aviso Financial
Trustee BNY	Trust Company
	of Canada
Auditor	KPMG
Legal Counsel	MLT Aikins

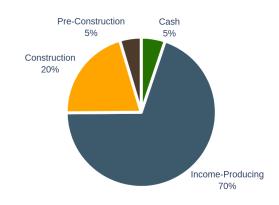
#### Regional Breakdown



### **Property Type**



#### **Categories of Real Estate**



#### **Top 10 Holdings**

Name	Percent
The Onyx (Ironclad Pembina LP)	9.8%
The Cobalt (EDGAR Mercury Annex LP)	9.5%
The Bravado (Ironclad Bridgewater LP)	8.8%
Treanor Terrace (Ironclad Treanor LP)	8.6%
Starlight Cdn Residential Growth II	7.0%
Allure (Ironclad Allure LP)	5.8%
Starlight Cdn Residential Growth I	5.6%
Tenth Line (Ironclad Tenth Line LP)	4.5%
BNS Corp Tiered Inv Savings Account	4.2%
Hatley Apartments (Belmont Landing LP)	3.9%
Total of Top 10 Holdings	67.6%

#### Disclaimers and Disclosures - Alitis Investment Counsel Inc. ("Alitis")

<sup>1</sup> Income may be comprised of amounts of Other Income, Foreign Income and Eligible Dividend Income. Future distributions may be materially different from historical distributions.

<sup>2</sup> Indexes referred to in order of Cdn Stocks, US Stocks, Real Estate and Cdn Bonds are: S&P/TSX Capped Composite TR Index, S&P 500 TR Index (\$C), S&P/TSX Capped Real Estate TR Index, and FTSE Canada Universe Bond Index.

Alitis Asset Management is a division of Alitis Investment Counsel Inc. This report is provided for informational purposes only and does not constitute an offer or solicitation to buy or sell any securities discussed herein to anyone in any jurisdiction where such offer or solicitation would be prohibited. The information contained in this report has been drawn from sources believed to be reliable but is not guaranteed to be accurate or complete. Alitis assumes no duty to update any information or opinion contained in this report. Unless otherwise noted, the indicated rates of return are the historical annual compounded returns for the period indicated, including changes in security value and the reinvestment of all distributions and do not take into account income taxes payable by any securityholder that would have reduced returns. The investments are not guaranteed; their values change frequently and past performance may not be repeated. Unless otherwise noted, risk refers to the annualized standard deviation of returns for the period indicated. All fund analytics, such as aggregated breakdowns and asset allocation, represent the approximate exposure to the underlying investments relevant to the analytic as of the date of this report.



Chris Kyer, CIM Senior Manager, Distribution ckyer@alitis.ca 1.416.938.4490

IM®	Victoria Office	Campbell R	liver Office	
r,	1480 Fort Street Victoria, BC V8S 1Z5	101 - 909 Island Hwy Campbell River, BC V9W 2C2		
	1.800.667.2554	www.alitis.ca	info@alitis.ca	

© 2025 Alitis Investment Counsel Inc. All rights reserved. Unauthorized use, distribution, duplication or disclosure, in whole or in part, or in any form or manner, without the prior written permission of Alitis is prohibited by law.